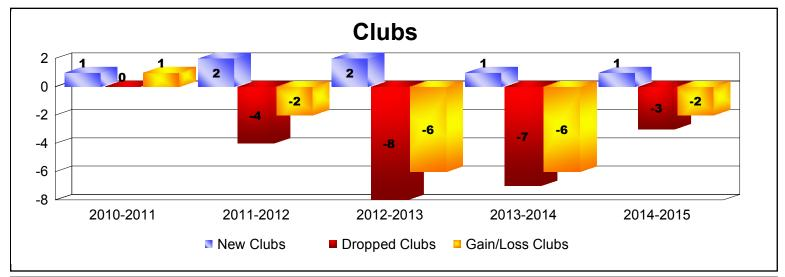
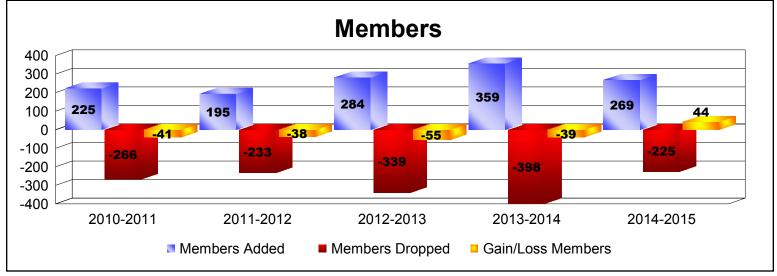
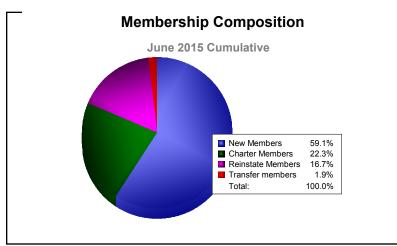
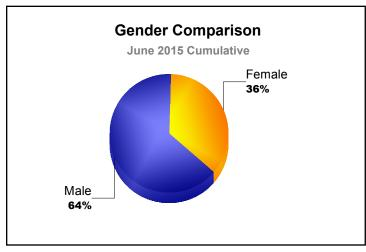
District 413 As of June 2015 Cumulative

| Year | New Clubs | Dropped Clubs | Gain/ Loss Clubs | New Members | Charter Members | Reinstate Members | Transfer Members | Total Member Added | Total Members Dropped | Gain/ Loss Members |
|-----------|--------------|------------------|------------------------|----------------|--------------------|----------------------|---------------------|--------------------------|-----------------------------|--------------------------|
| 2010-2011 | 1 | 0 | 1 | 136 | 32 | 52 | 5 | 225 | -266 | -41 |
| 2011-2012 | 2 | -4 | -2 | 105 | 72 | 11 | 7 | 195 | -233 | -38 |
| 2012-2013 | 2 | -8 | -6 | 210 | 42 | 30 | 2 | 284 | -339 | -55 |
| 2013-2014 | 1 | -7 | -6 | 189 | 50 | 119 | 1 | 359 | -398 | -39 |
| 2014-2015 | 1 | -3 | -2 | 159 | 60 | 45 | 5 | 269 | -225 | 44 |
| Average | 1 | -4 | -3 | 160 | 51 | 51 | 4 | 266 | -292 | -26 |









MBR0065 Page 1 of 1 7/23/2015 9:10:19AM